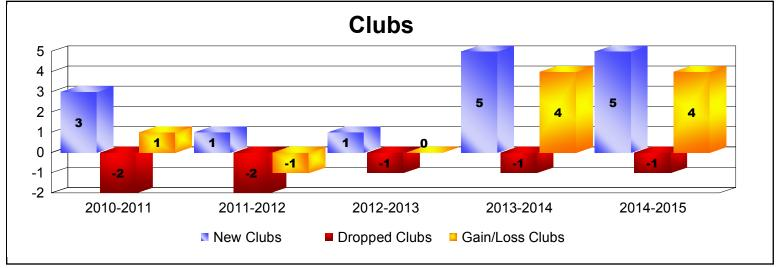
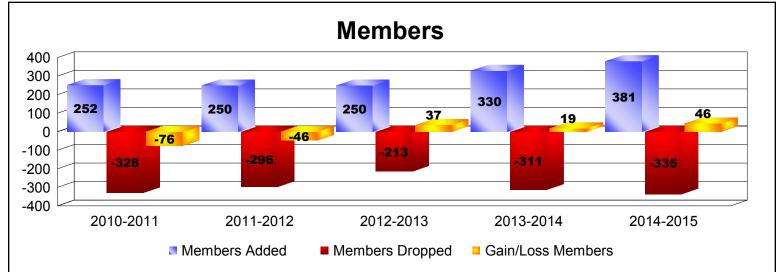
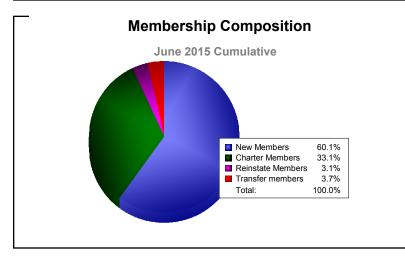
District 2 X3

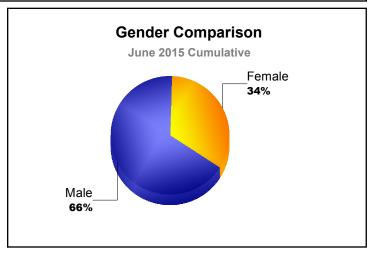
As of June 2015 Cumulative

Year	New Clubs	Dropped Clubs	Gain/ Loss Clubs	New Members	Charter Members	Reinstate Members	Transfer Members	Total Member Added	Total Members Dropped	Gain/ Loss Members
2010-2011	3	-2	1	153	77	10	12	252	-328	-76
2011-2012	1	-2	-1	207	26	12	5	250	-296	-46
2012-2013	1	-1	0	204	27	5	14	250	-213	37
2013-2014	5	-1	4	164	157	6	3	330	-311	19
2014-2015	5	-1	4	229	126	12	14	381	-335	46
Average	3	-1	2	191	83	9	10	293	-297	-4









MBR0065 Page 1 of 1 7/23/2015 9:07:11AM